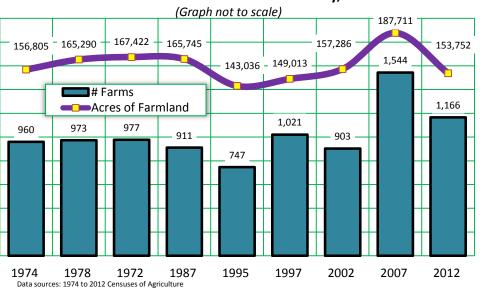

Farms and Acres of Farmland in Indiana County, 1974 to 2012



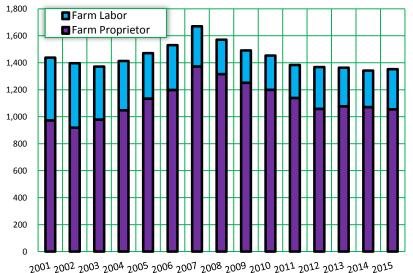
Snapshot of Agriculture in Indiana County

Prepared by The Center for Rural Pennsylvania



\$67.3 Million: Total Market Value of Ag Sales in 2012

Farm Proprietors and Farm Labor in Indiana County, 2001 to 2015



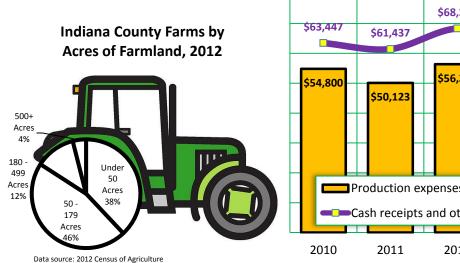
Top Five Commodity Groups by Sales in Indiana County, 2012

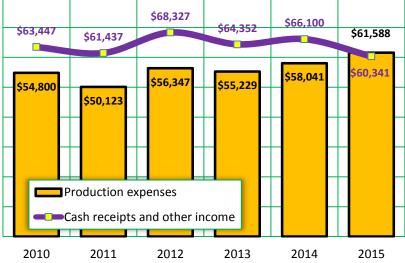
- 1. Grains, oilseeds, dry beans, and dry peas, \$21.34 million
- 2. Milk from cows, \$20.16 million
- 3. Nursery, greenhouse, floriculture, and sod, \$9.73 million
- 4. Cattle and calves, \$6.75 million
- 5. Vegetables, melons, potatoes, and sweet potatoes, \$3.54 million

Data source: 2012 Census of Agriculture

Data source: U.S. Bureau Economic Analysis

Indiana County Production Expenses and Income per Farm Proprietor, 2010 to 2015 (Inflation adjusted)





Data adjusted for inflation using the BLS Producer Price Index with 2015 = 100. Data source: U.S. Bureau Economic Analysis

Number of Females Who are Principal Farm Operators in Indiana County, 2007 to 2012



2012: 150

Average number of years the principal operator has been farming on present farm, 2012

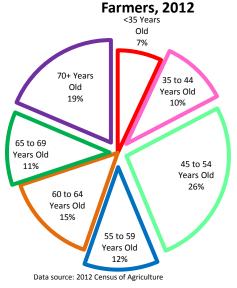
Snapshot of Farms in Indiana County

Prepared by The Center for Rural Pennsylvania



Data sources: 2007 and 2012 Censuses of Agriculture

Age Range of Indiana County




2012: 57.2 2002: 54.2 **Average Age** of Farmers in Indiana 1992: 54.3 **County, 1982** to 2012

Data sources: 1982 to 2012 Censuses of Agriculture

Acres in Farmland Preservation Programs in Indiana County, 2016

1982: 51.6



*Includes forest lands. Data source: PA Department of Agriculture

Selected Types of Farms in Indiana County, 2012

Certified Organic Farms = 7


CSA Farms = 5

Farms Directly Marketing to Retail Outlets = 37

Farms producing and selling value-added commodities = 44

Data source: 2012 Census of Agriculture

Percent of Farmers Working Off Farm in Indiana County, 2012



Data source: 2012 Census of Agriculture

Tenants Farmers

4%

Farm Tenure in Indiana County, 2012

Farmers Fully Owning the Farm, 79%

Farmers Partially Owning the Farm, 17%

Data source: 2012 Census of Agriculture